North Dakota Exports and Jobs

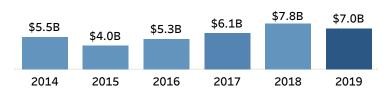
State Selection North Dakota

North Dakota Goods Exports to the World in 2019

TRADE

\$7.0 Billion

North Dakota Goods Exports to the World



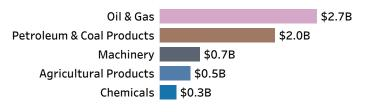
Top Goods Export Markets in 2019

| Canada | | \$6.1B |
|-----------|--------|--------|
| Mexico | \$0.2B | |
| Australia | \$0.1B | |
| Germany | \$0.1B | |
| Brazil | \$0.1B | |
| | | |

North Dakota Goods Exporting Companies in 2016

| Number of Exporting Companies | 866 |
|--|-----|
| Number of Small & Medium Sized (SME) Exporters | 720 |
| SME Companies' Share of Exports | 33% |

Top Goods Export Sectors in 2019

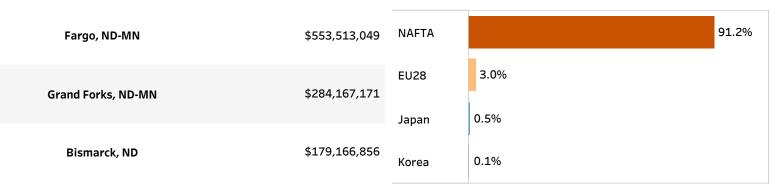


North Dakota Employment

| Jobs Supported by Goods Exports in 2016 | 28,002 |
|---|--------|
| Jobs Supported by FDI in 2017 | 12,800 |

Exports from North Dakota Metropolitan Areas in 2018

Share of North Dakota Exports to Select World Regions in 2019



*Up to the top 10 Metro Areas in a state are shown. Data for some metro areas is suppressed to protect company confidentiality, these metro areas cannot be ranked. For states with fewer than 10 metro areas, the name of the area with suppressed data is shown but the export value is blank.

Prepared by the Office of Trade and Economic Analysis. For more resources please see trade.gov/trade-data-analysis. Sources include the U.S. Department of Commerce's International Trade Administration, Bureau of the Census, and Bureau of Economic Analysis.

